Fiscal 2002 Information Security Incident Survey Report

<Section Two>

Estimated Damages and other Observations (Compensatory Damages, Influence on Share Prices) with respect to Private Information Disclosure

JAPAN NETWORK SECURITY ASSOCIATION

March 31, 2003

Contents

1.		Intr	oduction
2.		Obj	ectives
3.		Esti	mated Damages and Other Observations with respect to Private Information Disclosure
4.		Assı	umptions related to Costs of Compensatory Damages due to Private Information Disclosure
	4.	1	Analysis of Private Information Disclosure in Japan
	4.:	2	Analysis of Disclosed Information
	4.:	3	Analysis of Organizations Responsible for Private Information Disclosure
	4.4	4	Analysis of Private Information Disclosure Victims
	4.!	5	Causes of Private Information Disclosure
	4.	6	Types of Information and Compensatory Damages18
		4.6.	
		Reg	ister Data18
		4.6.	2 Valuation Standards for Information19
		4.6.	
		Dis	closures
		4.6.	Formula for Calculating Compensatory Damages for Private Information Disclosure
		4.6. Dis	5 Application of Compensatory Damages Calculation to the Uji City Information closure Incident
	4.		Hypothetical Legal Compensation for Damages due to Accidental Private Information Disclosure
	in	Jap	an
5.		The	Influence of Accidental Private Information Disclosures on Corporate Value (Share Price
Ok	Se	erva	tions)
	5.	1	Methodology Used to Understand Post-Incident Share Price Fluctuations
	5.	2	Study of Actual Share Price Fluctuations
		5.2.	1 Short-Term Effects
		5.2.	2 Medium-Term Effects
	5.:	3	Hypothetical Effect on Share Prices for Companies after Accidental Private Information
	Di	sclo	sure, and its Utilization3
	5.	4	Standard Calculation Value Topics
6.		Con	clusion3
D۵	·fο	ron	ra Documents

JNSA Seisaku Committee Security Incidents Investigation Working Group

Working Group Leader

Mr. Tadashi Yamamoto SOMPO JAPAN RISK MANAGEMENT, INC.

Working Group Members (No Particular Order, Titles Omitted)

Hisamichi Otani NTT DATA CORPORATION

Hironori Omizo JMC Co., Ltd

Kenji Okada ELNIS Technologies Co., Ltd.

Masahiko Kusaka SOMPO JAPAN RISK MANAGEMENT, INC.

Tomohisa Sashida THE TOKIO MARINE RISK CONSULTING CO., LTD.

Tomoharu Sato Internet Research Institute, Inc.

Kiyoshi Nagashima THE TOKIO MARINE AND FIRE INSURANCE CO., LTD.

Takashi Nemoto HUCOM, Incorporated

Yukihiro Matsutani HUCOM, Incorporated

Shiro Maruyama Little eArth Corporation

Naoyoshi Yasuda dit CO., LTD.

Eiji Yamada dit CO., LTD.

This report has been produced by the NPO, Japan Network Security Association (JNSA) Security Incidents Investigation Working Group. While the JNSA retains the copyrights to this work, this report is offered as public information. Any other works quoting this report, in whole or in part, must include an attribution to the JNSA copyright. Further, if you wish to quote a portion or all of this report in a book, magazine, or in seminar materials, etc., please first contact the JNSA at sec@jnsa.org.

© Copyright 2003 Japan Network Security Association (JNSA)

1. Introduction

At present, the Japan Network Security Association (JNSA) hosts nearly 20 active Working Groups. The report represents the results of the second annual Information Security Incident Survey project sponsored by the JNSA.

<About Section Two>

The Calculation Model proposed in <Section One> considers not only damages related to information security systems, but also refers to damages such as those related to compensatory legal reparations, etc.

This report also includes the results of investigations and observations related to the "possibility of compensatory legal reparations" payments with respect to negligent information disclosure, as well as actual cases of "influence on share prices", one part of the corporate value equation.

The "Calculation of Compensation for Damages" and "Influence on Share Prices" suggested in this report represent a calculation method proposed by this Working Group, and are in no way meant to be definitive.

Having said this, our hope is that these indices give impetus to experts to raise questions on parallel themes, and develop approaches from a variety of directions, while at the same time helping company management focus on the presence and scale of information security risk, and make intelligent investment decisions.

Reference

<About Section One (Separate Document)>

The JNSA Seisaku Committee's "Information Security Incidents Investigation Working Group" conducted a second annual survey of major corporations representing Japan's core industries and Information Technology companies mainly from the JNSA corporate membership. The survey was taken via questionnaire and in-person interviews.

Section One of this report suggests a model describing the present circumstances of information security. This section features the consideration of a calculation model representing incident-caused damages and costs of countermeasures based on the results of this survey, from compiled data reflecting the current state of affairs at the companies surveyed, including costs of damages incurred and related investment.

This project adds to the research conducted previously, using "Calculation Model" developed last year; however, it is obvious that many issues and factors have yet to be properly addressed, and we believe that more surveys and observations will be required to develop an accurate assessment of the impact of information security incidents.

However, given the fact that corporations and organizations still do not appear to fully appreciate costs of information-related damages and countermeasures—even though the "scope and scale of damages and countermeasures" are important factors in enacting effective risk management—we believe there is great significance to our presenting an index of these costs using a "Model for Calculating Information Security Incident Damage and Countermeasure Costs" developed herein.

2. Objectives

Section Two addresses the issue of "Private Information Disclosure", one particular type of information security accident that reverberates throughout society, and affects an ever-increasing number of individuals and entities. This "accidental exposure of private information" is a risk held in common by all corporations, and a risk naturally worthy of corporate management concern, if the momentum behind Japan's Private Information Protection Act is any indication.

This Working Group has conducted research and made proposals, the objective of which is to serve as a catalyst for future discussions centered on the "possibilities of legal reparations", and the "influence on share prices" related to "accidental exposure of private information." At the same time, we hope to help corporate management be cognizant of, and become knowledgeable about, the level of information security risk, giving them information to make informed investment decisions.

The main topics addressed are as identified on the following pages.

<Section Two (Supplement): Estimated Damages and other Observations with respect to Private Information Disclosure >

- (1) "Assumptions related to Costs of Compensatory Damages due to Private Information Disclosure"

 We conducted a survey of private information disclosure incidents occurring during calendar year
 2002, performing an analysis of the incidents reported. Based on the analytical results here, the
 Security Incidents Investigation Working Group calculated the damage costs based on several
 assumptions, including the value of personal information, and the amount of compensatory damages
 paid with respect to the information disclosure.
- (2) "Influence of Private Information Disclosures on Corporate Value (Observations of Share Prices)"

 In order to delve into the matter of decreased corporate value due to incidents of private information disclosure, the Workgroup conducted a survey of corporations that experienced such incidents during calendar year 2002, examining the effect of the incident on the share price movement of the company, and using these results as one factor in calculating the amount of influence on corporate value.

Reference

<Section One: Information Security Incident Survey and Damage Calculation Model >

- (1) "Survey of Information Security Incident Damage Costs and related Investment"
- (2) "Proposed Damage Cost Calculation Model"
- (3) "Standard Model and Costs with respect to Information Security Incidents"

3. Estimated Damages and Other Observations with respect to Private Information Disclosure

With the modern expansion of network computing, including the rise of the Internet, we have seen a dramatic increase in awareness of protecting the private information of our citizens. The scope of accidental private information disclosure, as well as the newsworthiness of such incidents, has grown commensurate with the growth of the scale of our networked systems. This combination of factors has resulted in intense negative PR focused on corporations who commit or allow the exposure of private information.

Until recently, the accidental disclosure of personal private information was viewed more as a "scandal," but 2002 saw significant developments in this area, including Japanese courts ruling in favor of plaintiffs seeking compensation for damages incurred vis-à-vis private information exposure. Now, incident damages experienced by corporations have the potential to consist of specific monetary penalties.

The Working Group has made an attempt to calculate a specific amount for damages related to private information disclosures. The first factor considered for our calculation was that of "legal compensation for damages," bearing in mind the potential for class-action lawsuits. The next factor considered was that of the "influence on share prices," which comprises a part of overall corporate value.

In Japan, even if a company's share prices hit rock-bottom levels, as long as the company isn't forced directly into bankruptcy (e.g. recent food companies), most companies see their share prices rebound in time. As they say in Japan, "Gossip is short-lived," and people tend to have short memories as well.

However, as the drop-off in growth rates signaled the end of the economic boom in Japan, corporate management's responsibility not only to their customers, but also to shareholders, came under increasing scrutiny. As we hear more about management responsibility and corporate buyouts, we expect the significance and meaning of share prices to change. We should continue to be aware of these types of indirect effects.

4. Assumptions related to Costs of Compensatory Damages due to Private Information Disclosure

As can be seen by the enaction of the Private Information Protection Act and the Basic Residential Registers Network, 2002 was a turning point for concern about personal private information disclosure. In this section, we have detailed our investigation of incidents of private information disclosures (through unauthorized network access, etc.), providing an analysis of circumstances surrounding information security incidents. Based on the analytical results, the Security Incidents Investigation Working Group calculated damage costs making several assumptions about the value of personal information and amount of compensatory damages paid when information is accidentally disclosed.

4.1 Analysis of Private Information Disclosure in Japan

"Attachment A" on the next page shows a list of private information disclosure incidents occurring over computer network between January and December 2002.

According to the results of the Working Group's investigations, at least 63 incidents (incidents reported over the Internet) of private information disclosure due to unauthorized network access occurred between January and December 2002. A total number of 418,716 individuals were affected by these incidents (average of 6,646 individuals per incident).

Most of the incidents reported concerned the "leak" of private information (including those where only the individual's Email address was made known). There was only one¹ incident in which proprietary internal documents were disclosed via the computer network.

Personal Private Information	Disclosure	57 incidents (90%)
Email Address Disclosure	5 incidents (8%	6)
Disclosure of Non-Public/ Pro	prietary Material	1 incident (2%)

As can be seen, most of the information disclosed dealt with an individual's personal data. We conducted an analysis of these incidents, noting observations as to the main reasons behind the personal information disclosures, and identifying characteristics about these 63 private information disclosure incidents.

¹ Of the reported incidents related to the disclosure of internal proprietary documents, the most alarming was information disclosure of the Japan Defense Agency network information. However, as this incident did not occur <u>via</u> a computer network, we have removed it from consideration.

Attachment A (Enlarged version attached at the end of this document)

	LD-1 2002	- 	i洩事件−	見													
企業	·団体		被害					漏洩情									
ا ه.	区分	業種名	被害人数		漏洩内容		原因(分類)	氏名	住所	メールアドレス	電話番号	生年月日	性別	職業	ID/パスワード	アンケート他	その他
٩	企業	情報通信		応募者		Email経由	誤操作	ļ		メールアドレス	ļ						
3	企業	サービス	10,000	è	個人情報	Web経由	設定ミス	氏名			連絡先		<u> </u>				
	企業	情報通信	1,388	顧客	個人情報	FTP経由	誤操作	(氏名)	ļ,,	2 0 251 2		- m					(個人情報)
2	企業	情報通信		顧客	個人情報	Web経由	設定ミス	氏名	住所	メールアドレス	電話番号	年節			ID/3277 F		星座
E	企業	情報通信	68,471		個人情報	Web経由	パグ・セキュリティホール	(氏名)		7 11-751-7			ļ		ID///X/J-F	アンケート内容	(会員情報)
F	企業	情報通信		顧客		Email経由	管理ミス	<u> </u>	1	メールアドレス							-
G	企業	サービス		応募者	個人情報	Web経由	設定ミス	氏名	住所	メールアドレス	電話番号		ļ				
Η	企業	サービス		顧客	個人情報	Web経由	設定ミス	氏名		メールアドレス メールアドレス	-		-				
L	企業	情報通信		応募者	個人情報	Email経由	誤操作	ļ		メールアドレス	ļ		-				
J	企業	情報通信		顧客	メールアドレス	·	誤操作 パグ・セキュリテ・ホール	(5.6)	-	X=1071-0A			ļ	-			
K	企業	金融	4,300		個人情報	Web経由					ļ						/ a,
L	企業	製造業		応募者	個人情報	Web経由	設定ミス	(氏名)	/ SC		## # P		-				(プレゼント応募者データ
M	企業	サービス		応募者	個人情報	Web経由	設定ミス	氏名	住所		電話番号		-				
N	企業	サービス製造業		顧客	個人情報	Web経由	設定ミス	氏名	住所		電話番号		-				
O	企業	製造業	10,000	·	個人情報	Web経由 Web経由	設定ミス	氏名 氏名	住所住所	メールアドレス	赤红双星	誕生日	W+ D11				
	企業			応募者	個人情報	·	設定ミス			メールアドレス			性別				
Q R	企業企業	金融 サービス		顧客	個人情報	Web経由 Web経由	設定ミス	氏名 氏名	住所住所	メールアドレス		エサカロ	-	-		(アンケート内容)	
R S		製造業		応募者	個人情報	·	設定ミス	(氏名)	ユエガ	- 27122	电站省写		-		ID/パスワード	マンシー(い)谷)	·
D T	企業企業	表逗未 情報通信		応募者	個人情報	Web経由 Web経由	設定ミス	(氏名)			ļ		-	-			(個人情報)
<u>.</u>	企業	順報週1ā 製造業		応募者 応募者	個人情報	Web経由	設定ミス	氏名	住所	メールアドレス	雪託來早		-			アンケート内容	(名簿) 企業名、御書名、セミナー応募債制
V	企業	製造業		心暴石 応募者	個人情報	Web経由	設定ミス	氏名	エアル	メールアドレス	电动笛节		-	-		, , , TINE	止示で、即者で、セミナール場情報
W		製垣未 教育機関		応募者 応募者	個人情報 個人情報	Web経由	設定ミス	氏名	住所	1			-	-			
X	(教育(成) 利 企業	秋月1成(利) サービス	37,000	å	個人情報	Web経由	設定ミス	氏名	住所	メールアドレス	雷託来早	年齢	-	-			スリーサイズ
Ŷ	企業	製造業	45,000	†	個人情報	Web経由	設定ミス	氏名	住所	メールアドレス	見込金り	年齢	-	職業		(アンケート内容)	
<u>'</u>	企業	サービス		応募者	個人情報	Web経由	設定ミス	氏名	住所	メールアドレス	-	十四	<u> </u>	48X.215		027 1116	
AA	企業	情報通信		顧客	個人情報	Web経由	設定ミス	(氏名)	(住所)		-		<u> </u>	-			(新卒社員名簿)
AB	企業	サービス		応募者	個人情報	Web経由	設定ミス	(氏名)	(住所)		-		-			(アンケート内容)	(利于社具石海/
AC AC	その他	不明		応募者	個人情報	Web経由	設定ミス	氏名	住所	メールアドレス	雷託悉品		-			(アンケート内容)	
AD .	企業	情報通信		応募者	個人情報	Web経由	設定ミス	氏名	住所		40087		-			777 1110	
AE	企業	サービス		顧客	個人情報	Web経由	設定ミス	氏名	住所		電話番号		<u> </u>	-			
AF	企業	サービス		顧客	個人情報	Web経由	設定ミス	氏名	住所		電話番号		<u> </u>				
AG.	企業	情報通信		応募者	個人情報	Web経由	不正アクセス	氏名	住所	メールアドレス			<u> </u>	-			
AH		行政機関	6,541	\$	個人情報	Web経由	設定ミス	氏名	住所								(入館者名簿)
ΑI	企業	建築		応募者	個人情報	Web経由	不明	氏名	住所		携帯番号						V (PU B - L)/#/
AJ	企業	情報通信		応募者	個人情報	Web経由	不正アクセス	氏名	住所		電話番号			職業			
AK	企業	情報通信	5,000	ф	個人情報	不明	不明	氏名	住所		電話番号		-	100-11			
AL	企業	サービス	1,600		個人情報	Web経由	設定ミス	(氏名)					1				(不明)
AM	企業	製造業		応募者	個人情報	Web経由	不正アクセス	氏名	住所	メールアドレス							
AN	企業	サービス		応募者	個人情報	Web経由	パグ・セキュリティホール			メールアドレス	電話番号					問合せ内容	
AO	企業	情報通信		応募者	個人情報	Web経由	設定ミス	(氏名)									
AP	企業	サービス	100,000		個人情報	Web経由	パグ・セキュリティホール		住所			生年月日					爾写真、身是、血液型、年収、学程、燃
AQ.	企業	サービス		顧客	個人情報	Web経由	設定ミス	(氏名)									
AR	企業	製造業	不明	その他	非公開資料	Web経由	情報持ち出し										社内文書
AS	企業	サービス	1,700	顧客	個人情報	Web経由	設定ミス	(氏名)									
ΑT	教育機関	教育機関	304	顧客	個人情報	Web経由	情報持ち出し	氏名									卒業生進路情報、成績
AU	企業	情報通信	17,000	顧客	個人情報	Web経由	情報持ち出し	氏名	住所	メールアドレス	電話番号	生年月日	性別	職種	ID		血液型、趣味、社内資料
ΑV	公共機関	行政機関	350	顧客		Email経由	管理ミス			メールアドレス	Ĭ						
AW	企業	サービス	398	応募者	個人情報	Web経由	パグ・セキュリティホール	124 -	住所	メールアドレス				職業			
AX	企業	製造業	3,244	応募者	個人情報	Web経由	パグ・セキュリティホール	氏名	住所	メールアドレス	電話番号	年齢	性別	職業			
AY	企業	情報通信	235	顧客	個人情報	Email経由	設定ミス	氏名	住所								グローバルIP
	企業	製造業	1,200	応募者	個人情報		パグ・セキュリティホール	氏名	住所		電話番号						
ВА	企業	製造業	50,000		個人情報	Web経由	誤操作	氏名	住所	メールアドレス	電話番号	生年月日				アンケート内容	
вв	企業	サービス	400	応募者	個人情報	Web経由	不明	氏名								(アンケート内容)	学歴
вс	企業	建築	335	応募者	個人情報	Web経由	設定ミス	氏名	住所	メールアドレス							
		行政機関		顧客		Email経由	誤操作	<u> </u>		メールアドレス							
	その他	不明		顧客		Web経由	パグ・セキュリティホール										クレジットカード番号
	公共機関			顧客		Email経由	内部犯罪	氏名	住所		電話番号	年齢	性別				
	企業	サービス		顧客		Web経由	パグ・セキュリティホール	240	住所	メールアドレス	連絡先						フリガナ、予約先宿名、人類、金割
	公共機関		154		個人情報	Web経由	誤操作	氏名	住所					職業			
		行政機関		応募者	個人情報		設定ミス	氏名	住所	メールアドレス	電話番号					意見	
	教育機関	¢	3,107		個人情報		設定ミス	氏名	住所	メールアドレス	電話番号		性別				出身高校
∃K	企業	情報通信	不明	顧客	個人情報	Web経由	パグ・セキュリティホール	1							ID	質問内容	プリベイドカード番号など
					1												
合計	63		418,716				項目該当件数一	55	38	29	28	10	5	6	4	11	21
							項目該当割合一	87%	60%	46%	44%	16%	8%	10%	6%	17%	33%

4.2 Analysis of Disclosed Information

Table 4-1 shows an analysis of the type of information disclosed as a result of private information disclosure incidents.

The Ratio of Occurrence (%) indicates the frequency that each type of information was disclosed in connection with private information disclosure incidents.

Table 4-1: Number of Disclosure Incidents by Type of Information and Ratio of Occurrence

Type of Information Disclosed	Number of Incidents (Occurrence Ratio %)
Name	54 (86%)
Address	38 (60%)
Email Address	29 (46%)
Telephone Number	28 (44%)
Birth date	10 (16%)
Occupation	6 (10%)
Sex	5 (8%)
User ID	4 (6%)
Password	2 (3%)
Questionnaire Related	11 (17%)
Other	21 (33%)

An individual's "Name" was disclosed in 86% of incidents. Names represent the information most likely to be disclosed in a private information disclosure incident. Disclosures of "Name", "Address", "Email Address", and "Telephone Number" occur much more frequently than any other type of information.

We believe that these results stem from the fact that such information is widely gathered over web page questionnaires or online registrations, where individual information is often compiled before being processed.

In Table 4-1, "Other" includes the types of information that occur most infrequently; a breakdown of some of the details fitting this answer is shown below. The information described in "Other" contains information of a more sensitive personal nature than compared that identified in Table 4-1.

Table 4-2: Categorized Information included in "Other"

Phonetic spelling of name, body measurements, face photograph, height, blood type, astrological sign, hobbies, annual income, educational background, high school attended, career options/ next stage of education, school grades, company name, department name, seminar application information, internal documents, internal materials, global IP, credit card number, prepaid card number, etc.

4.3 Analysis of Organizations Responsible for Private Information Disclosure

About 80% of the organizations at fault for the disclosure of private information are corporations. This result could have easily been assumed, due to the fact that in comparison to public sector entities and educational institutions, corporations use the Internet more often for Email mailing lists, soliciting survey responses, and offering value-added services to customers.

We assume that the ratio of private information incidents attributable to public sector entities will increase as national and local governments offer more services over the Internet to their citizens, such as is called for in the e-Japan plan.

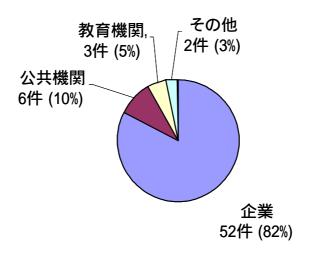


Figure 4-1: Breakdown of Organizations Responsible for Private Information Disclosures

Of the causes of private information disclosures shown in Figure 4-2, "Incorrect Settings," "Operator Error," and "Insufficient Management"—errors caused by human factors—account for 67% of the total. Although private information disclosure due to "Bug Security Holes" and "Unauthorized Access" is not directly related to human error, one must believe that corresponding incidents could have been prevented if those responsible had applied the latest patches to the system in a timely manner, or moved the Web system to a stronger structure.

In other words, private information disclosure occurring because of human shortcomings accounts for 88% of the total, when combining the two previously mentioned examples.

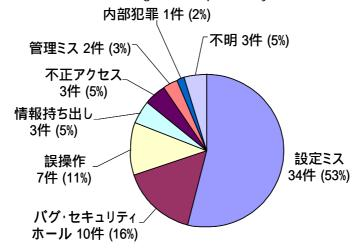


Figure 4-2: Causes of Private Information Disclosure

The vast majority of information disclosure incidents occur either over the Web or via Email, at 84% and 13%, respectively.

Email and Web browsing are the most popular ways to use the Internet.

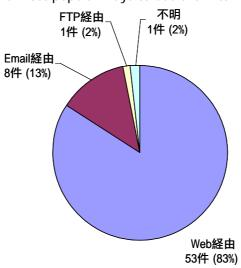


Figure 4-3: Route of Private Information Disclosure

Figure 4-4 shows the results of a detailed categorization of the various routes by which information is disclosed with respect to Figure 4-3 Private Information Disclosure routes, "Web," "Email" and "FTP".

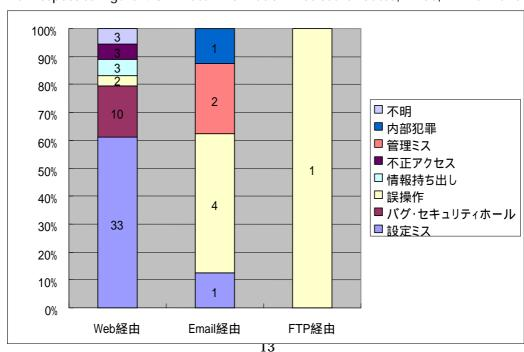


Figure 4-4: Disclosure Cause by Route for Private Information Incidents

Figure 4-4 indicates that the most common case leading to private information disclosure is "Incorrect Settings" and access via the Web.

From further information made available about the circumstances surrounding the occurrence of an incident, the cause of private information disclosure over the Web must have been the confluence of "Incorrect Settings", "Bug Security Holes" and other factors, as seen below:

- 1 Incorrect settings for Web server. Directory listening set to allow.
- 2 Incorrect file permission settings
- 3 CGI and other program design errors
- 4 Use easy-to-guess file/ directory names.(Many cases where main factors are causes 1, 2, and 3)

Web (HTTP) developed as means to provide two-way services such as CG/SSI, JavaScript/PHP, JPS/ASP, etc. Web systems are easy to construct, and offer convenient interactive services. On the other hand, the more complex the system, the easier it is to miss security holes. As a result, unauthorized access, incorrect settings, etc. should be easy to link private information disclosure.

4.4 Analysis of Private Information Disclosure Victims

Two categories of victims exist with respect to private information disclosure. The first category consists of individuals who give personal information to a company when responding to questionnaires, entering contests, etc. The second category consists of customers who provide personal information to companies in connection with product purchases, etc.

According to Figure 4-5, the ratio of incidents involving "applicant" victims and "customer" victims of information disclosure is roughly equal. The number of individual victims of information disclosure incidents is also fairly equally divided between the two categories.

However, the precise number of individuals victimized by information disclosure is difficult to calculate without log information records, such as access frequency, etc.

Under the current circumstances, we assume all information that could possibly be subject to disclosure is in fact disclosed. In other words, because we are assuming the maximum number of victims possible, the actual volume of information disclosed may be different.

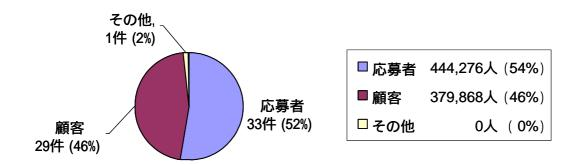


Figure 4-5: Classification of Private Information Disclosure Victims

4.5 Causes of Private Information Disclosure

Analyzing the results above, we have observed that the most common causes of private information disclosure have technical and non-technical aspects.

The following are typical technical aspects involved in the disclosure of personal information:

- A large volume of information is disclosed through DMZ terminals, which are positioned close to Internet connection points, and relatively easy to penetrate.
- Information maintained on DMZ terminals is generally information that is input over the Web by outside individuals/ referenced over the Web by outside individuals.
- Human carelessness, such as incorrect system settings, program design errors and operational error, is a frequent factor in information disclosure incidents.

The following are typical non-technical aspects involved in the disclosure of personal information:

- Victims are individuals and/or customers who respond to Web questionnaires, website contests, or who use Web services.
- Private Information Disclosure incidents are generally discovered by a third party, who notifies the company or posts their discovery to Internet bulletin boards.

Given the characteristics identified above, we can make the following assumptions:

- The disclosure of private information does not appear to be regarded with the proper degree of concern.
- The type of information stored does not include credit card numbers or other direct financial information. Therefore, the likelihood is that systems are not designed with the proper security considerations. Information from temporary events, such as questionnaire requests or prize offerings, is particularly susceptible, due to cost limitations and other factors.
- The probability exists that outsourced systems design and management are not subject to the proper degree of oversight, systems security audits, etc.

4.6 Types of Information and Compensatory Damages

4.6.1 Appellate Court Ruling on Large-Scale Disclosure of Uji City Basic Residential Register Data

We believe that compensatory damages for private information disclosure incidents can be calculated, based on standards assigned to values for different types of information disclosed. As we continue, we will refer to the information disclosed and the appellate court ruling for compensatory damages in connection with the large-scale disclosure of Uji City basic residential register data.

Reference Material: http://www.law.co.jp/cases/uji2.htm

- Disclosed Information = Basic Residential Register information
 Personal information including personal resident register number ,address ,name ,sex ,birth date , move-in date , move-out date , name of head of household , relationship to head of household, etc.
- Volume of Disclosure

Table 4-3: Uji City Private Information Disclosure Volume

Information	Volume of Disclosure
Residential Records	185,800 records
Registered Foreign Resident Information	3,297 records
Corporate Information	28,520 records
Total	217,617 records

Compensatory Damages

Victims (citizens) received ¥10,000 each in damages.

Attorney fees of ¥5,000 per victim.

Total compensatory damages of ¥15,000 per victim.

One interesting characteristic in connection with the large-scale disclosure of Uji City residential register data was the disclosure of highly private information, such as name of household head and relationship to household head, in addition to the disclosure of general personal information such as name, address, sex and birth date. Further, the personal information was disclosed from the Uji City (municipal government) basic residential register, a source of highly reliable and accurate information.

After consideration of the circumstances surrounding the incident, and the truthful manner in which the city dealt with recovering data, providing explanations to citizens, and enacting preventive measures, etc., the appeals court ordered payment of damages amounting to ¥15,000 per individual

affected.

Accordingly, assuming some 220,000 individuals were victimized by the private information disclosure in Uji City, total damages would calculate out to approximately ¥3.3 billion.

 $$15,000 \times 217,617 \text{ individuals} = $3,264,255,000$

Formula 4-1: Uji City Judgment for Compensatory Damages

4.6.2 Valuation Standards for Information

Here, we will propose a general standard for calculating compensatory damages, referring to the appellate court ruling in connection with the large-scale disclosure of Uji City basic residential register data.

(1) Damages paid for disclosed personal information:

Damages paid for basic personal information

Basic personal information includes information that is already publicly known to a certain degree: name, address, telephone number, birth date, sex and email address. The Uji ruling determined that having one's information disclosed did not cause a significant amount of mental pain and anguish. This finding is most likely the reason behind the relatively small level of damages assessed for privacy information. However, we expect the level of damages would increase if such information were used for direct mail and sales solicitations.

Damages paid for uniquely identifying personal information

If disclosed information included matters related to an individual's private life—a person's personal family relationships or physical characteristics, for example—such individual would most likely suffer considerable mental pain and anguish. In such cases, we would expect greater sums in payment for damages. If exposed personal information bridged an even wider range of data, we expect an even greater sum paid in damages.

Examples)

- Height, weight, body measurements, face photograph
- Annual salary, educational history, name of employer, name of assigned company department
- Hobbies, purchased products
- Family makeup, marriage status

(2) Relationship between the degree of society's trust in and damages paid by an organization responsible for the disclosure of private information:

The higher the degree of society's trust in an organization, the greater the credibility of the information stored by the organization will be, and the higher the likelihood that such information will be used by a third party if subject to improper disclosure. If such information is improperly disclosed and then used for a wide range of purposes, it is not unreasonable to assume that the victim will endure a great deal of mental pain and anguish. Accordingly, our proposed general calculation standard will bear in mind the relationship between the level of trust placed by society in an organization, and the related compensatory damages paid by such an organization if it discloses an individual's private information.

4.6.3 Response of Victims and Organizations Responsible for Private Information Disclosures

(1) Response of organizations responsible for private information disclosures:

In the Uji City case, the response of the organization responsible for the information disclosure to the incident influenced the amount of damages paid. Immediately after the incident, the responsible organization took the following measures, showing their concern for the well being of the victims:

- Publicly announcing the incident
- · Giving victims factual information, and formally apologizing
- Making best efforts to retrieve the disclosed information
- · Making best efforts to prevent another occurrence

It is an inescapable fact that the incident has occurred, and the organization responsible for disclosing private information must pay some type of damages.

However, in certain cases, the organization in question may not be 100% responsible for the incident. For example, if the disclosure of private information is not due to the negligence of the organization (improper systems settings, etc.), but rather due to the intentional malicious act of an employee (e.g. system administrator), a portion or all of the liability may be attributable to said employee. Accordingly, there could be a reduction in compensatory damages required of the organization.

(2) Treatment of victim's private information:

At the same time, if the victim intentionally provided the other entity with personal information, he/she must be aware of the risks involved. As show in Figure 4-5, we have identified two categories in cases where an individual gives their personal information to an organization over the Internet, namely, (1) the customer providing information to vendors/organizations, and (2) the individual offering personal information by answering questionnaires or entering contests to win prizes.

In many situations where a customer gives personal information to a vendor or organization, the information is required for product registration, or to qualify for technical support or related services. In contrast, giving information as part of a questionnaire, or to enter a contest is done with quite a different mind set on part of the giver of information. Web pages where individuals respond to questionnaires or input information to enter contests generally include language to the effect that information provided shall not be used for other purposes or provided to any third parties. However, the user giving information to a vendor/ organization does so at their own responsibility,

assuming that such information may be used for other purposes. Accordingly, the organization responsible for the disclosure of private information has a higher liability for negligence in the case of customer information than in the case of individuals responding to questionnaires when an incident occurs.

4.6.4 Formula for Calculating Compensatory Damages for Private Information Disclosures

Our observations indicate that the amount of compensatory damages for incidents of personal information disclosures should be calculated based on all of the factors at hand, and reflective of the actual results of future court cases.

However, considering the frequency of accidental disclosures, we believe society would benefit from some type of index or hypothetical model for predicting the amount of compensatory damages. The Working Group has developed the following formula, based on a study of the aforementioned legal precedents and discussions with practicing attorneys. At the very least, the following model can be used as a starting point for future debate.

Formula 5-2 is not a direct calculation of compensatory damages to be paid by an organization responsible for disclosing private information. Rather, it calculates evaluation points for information (= attributes of each record) to determine compensatory damages.

Private Information Disclosure Compensatory Damages (evaluation points)

= Damages based on content of disclosed Information See Table

x Existence of consent given by individual providing information
 x Relationship with individual providing information
 x Degree of societal trust in the offending organization
 x Post-incident response by the offending organization
 See Table
 x Post-incident response by the offending organization

Formula 4-2: Computation Formula for Private Information Disclosure Compensatory Damages

The table below indicates point values used in Formula 4-2:

Factor	Assigned Point Values
	Basic personal information = 100
	Uniquely identifying information (three types or less) = 500
Damages paid to victim	Uniquely identifying information (more than three types) = 1000
	Email address only = 10
	ID, passwords identifying individual = 300
Existence of consent given by individual	Consent = 2.0
providing information	No consent = 1.0
Relationship with individual providing	Customer = 2.0
information	Questionnaire, contest applicant = 1.0

Degree of societal trust in the offending	Greater than normal = 1.5
organization	Normal = 1.0
	Good = 1.0
Post-incident response by the offending organization	Fair = 2.0
organization	Poor = 4.0

Table 4-4 shows the correspondence between the evaluation points for an incident and hypothetical damages. Table 4-4 can be used to calculate hypothetical damages based on the evaluation points derived from Formula 4-2 and Formula 4-3.

Table 4-4: Correspondence between Evaluation Points and Hypothetical Damages

Evaluation Points Assigned to	Hypothetical Damages (standard
Incident	for calculation)
Less than 1000 Points	0 to ¥5,000 (¥5,000)
1000 to 1999 Points	Up to ¥10,000 (¥10,000)
2000 to 4999 Points	Up to ¥50,000 (¥50,000)
5000 Points and Above	Over ¥50,000 (¥100,000)

4.6.5 Application of Compensatory Damages Calculation to the Uji City Information Disclosure Incident

We compared the results of calculating compensatory damages based on information from the Uji City Basic Residential Register Data disclosure case using our model with the actual court ruling.

Uji City Compensatory Damages (evaluation points)

- = Damages based on content of disclosed information [basic information + uniquely identifying information: 600]
 - **x** Existence of consent given by individual providing information [consent assumed: 2]
 - **x** Relationship with individual providing information [treated as customer: 2]
 - **x** Degree of societal trust in the offending organization [greater than normal: 1.5]
 - x Post-incident response by the offending organization [Good: 1]

= 3600 Points

According to Table 4-4, this falls within the "2000 to 4999 Points" category, which calls for hypothetical damages of between ¥10,000 and ¥50,000 (standard calculation value of ¥50,000).

This result generally equates to the actual damage judgment, and leads us to conclude that this formula can be used to calculate a reference value for estimating compensatory damages.

4.7 Hypothetical Legal Compensation for Damages due to Accidental Private Information Disclosure in Japan

"Attachment B" shows the results of calculating compensatory damages, etc. based on "Attachment A (page 9)", and using the formula we have developed herein. The information obtained through the calculation results and process is shown below.

Total Compensatory Damages for all Incidents (hypothetical): ¥15.1427 billion (418,716 individuals)

Average Compensatory Damages per Incident: ¥240.36 million (average 6,646 individuals per incident)

Figure 4-6 shows the distribution of evaluation points for private information disclosure incidents occurring during 2002.

Many of the information disclosure incidents consisted of the disclosure of basic information or only an email address. As a result, the damages for approximately 70% of the incidents during 2002 were calculated to be ¥5,000 or less per incident (less than 1,000 evaluation points).

Of the incidents during 2002, ten (approximately 16%) were of an order exceeding the calculation for the Uji City judgment (3,600 points). All of these incidents included the disclosure of uniquely identifying personal information.

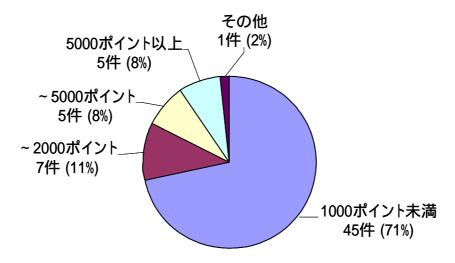


Figure 4-6: Distribution of Evaluation Points for Private Information Disclosure Incidents

According to the results above, the average compensatory damage (hypothetical) per private information disclosure incident is equivalent to ¥240.36 million. Of course, not all victims of private information disclosure will likely initiate lawsuits, but considering potential legal damages and the tarnished brand image caused by the disclosure of personal information, company management would be wise to invest in security measures preventing the occurrence of such incidents in the first place. Organizations that collect and store personal information can use the formula developed here to estimate the risks involved in private information disclosure, relying not upon averages of compensatory

damage judgments, but based on the actual information and number of records the organization collects and maintains. When soliciting questionnaires or providing customer services, organizations can use the type of information and number of individuals to calculate potential compensatory damages in terms of information disclosure risk, referring to these figures when determining the amount of security-related investment.

次元 100 100 100 100 100 100 100 100 100 100 100 100 100 100 100 100 100 100 100 100 100 100 100 100 100 100 100 100 100 100 100 100 100 100 100 100 100 100 100 100 100 100 100 100 100 100 100 100 100 100 100 100 100 100 100 100 100 100 100 100 100 100 100 100 100 100 100 100 100 100 100 100 100 100 100 100 100 100 100 100 100 100 100 100 100 100 100 100 100 100 100 100 100 100 100 100 100 100 100 100 100 100 100 100 100 100 100 100 100 100 100 100 100 100 100 100 100 100 100 100 100 100 100 100 100 100 100 100 100 100 100 100 100 100 100 100 100 100 100 100 100 100 100 100 100 100 100 100 100 100 100 100 100 100 100 100 100 100 100 100 100 100 100 100 100 100 100 100 100 100 100 100 100 100 100 100 100 100 100 100 100 100 100 100 100 100 100 100 100 100 100 100 100 100 100 100 100 100 100 100 100 100 100 100 100 100 100 100 100 100 100 100 100 100 100 100 100 100 100 100 100 100 100 100 100 100 100 100 100 100 100 100 100 100 100 100 100 100 100 100 100 100 100 100 100 100 100 100 100 100 100 100 100 100 100 100 100 100 100 100 100 100 100 100 100 100 100 100 100 100 100 100 100 100 100 100 100 100 100 100 100 100 100 100 100 100 100 100 100 100 100 100 100 100 100 100 100 100 100 100 100 100 100 100 100 100 100 100 100 100 100 100 100 100 100 100 100 100 100 100 100 100 100 100 100 100 100 100 100 100 100 100 100 100 100 100 100 100 100 100		別紙B												
A 企業	企業		漏洩情	· 李彤			同意	2考閏	社会的	対応	評価	想完慰謝	被害人数	想定損害賠償
日 企業 ○					3-11794/3	パスワード								総額(万円)
日本業	Α				0		·\$		0		200			950
□ 企業 ○									÷					5,000
E 企業 ○			·				·\$		<u> </u>					694
F 企業 ○ 特別							·\$		·					1,486
日 企業							· • · · · · · · · · · · · · · · · · · ·		ģ					34,236 900
日 企業			·····				·		<u> </u>					11
上 企業									<u> </u>					185
① 企業			×		0		· �		÷					731
大 企業 ○ 有り 翻客 ○ ○ 1,200 1,000 4,300 上 企業 ○ 有り 応募者 ○ ○ 600 5,000 4,000 小 企業 ○ 有り 応募者 ○ ○ 600 5,000 4,000 小 企業 ○ 有り 応募者 ○ ○ 400 5,000 10,000 企業 ○ 有り 応募者 ○ ○ 400 5,000 10,000 企業 ○ 有り 応募者 ○ ○ 400 5,000 10,000 日 企業 ○ 有り 応募者 ○ ○ 400 5,000 10,000 日 企業 ○ 有り 応募者 ○ ○ 400 5,000 388 日 企業 ○ 有り 応募者 ○ ○ 400 5,000 10,000 日 企業 ○ 有り 応募者 ○ ○ 400 5,000 380 日 企業 ○ 有り 応募者 ○ ○ 400 5,000 380 日 企業 ○ 有り 応募者 ○ ○ 400 5,000 350 日 企業 ○ 有り 応募者 ○ ○ 400 5,000 350 日 企業 ○ 有り 応募者 ○ ○ 400 5,000 350 日 企業 ○ 有り 応募者 ○ ○ 400 5,000 350 日 企業 ○ 有り 応募者 ○ ○ 400 5,000 37,000 16 日 企業 ○ 有り 応募者 ○ ○ 400 5,000 37,000 16 日 企業 ○ 有り 応募者 ○ ○ 400 5,000 37,000 16 日 企業 ○ 有り 応募者 ○ ○ 400 5,000 37,000 16 日 企業 ○ 有り 応募者 ○ ○ 400 5,000 37,000 16 日 企業 ○ 有り 応募者 ○ ○ 400 5,000 37,000 16 日 企業 ○ 有り 応募者 ○ ○ 400 5,000 37,000 16 日 企業 ○ 有り 応募者 ○ ○ 400 5,000 37,000 16 日 企業 ○ 有り 応募者 ○ ○ 400 5,000 37,000 16 日 企業 ○ 有り 応募者 ○ ○ 400 5,000 37,000 16 日 企業 ○ 有り 応募者 ○ ○ 400 5,000 47,000 日 企業 ○ 有り 応募者 ○ ○ 400 5,000 37,000 17 日 企業 ○ 有り 応募者 ○ ○ 400 5,000 37,000 17 日 企業 ○ 有り 応募者 ○ ○ 400 5,000 37,000 17 日 企業 ○ 有り 応募者 ○ ○ 400 5,000 37,000 17 日 企業 ○ 有り 応募者 ○ ○ 400 5,000 37,000 37 日 企業 ○ 有り 応募者 ○ ○ 400 5,000 37,000 37 日 企業 ○ 有り 一一一一一一一一一一一一一一一一一一一一一一一一一一一一一一一一一一	J								÷		···•			不明
M 企業 ○ 有り 応募者 ○ ○ 800 5,000 4,000 企業 ○ 有り 応募者 ○ ○ 400 5,000 10,000 企業 ○ 有り 応募者 ○ ○ 400 5,000 10,000 企業 ○ 有り 応募者 ○ ○ 400 5,000 10,000 企業 ○ 有り 応募者 ○ ○ 400 5,000 13,000 企業 ○ 有り 応募者 ○ ○ 400 5,000 13,000 で	K		0				有り	顧客	0	0	1,200	10,000	4,300	4,300
N	L	企業	0				有り	応募者	0	0	600	5,000	730	365
○ 金栗	M		·				有り		0		200	5,000	4,000	2,000
日 企業 ○	N						·\$							2,000
日									ģ					5,000
R 企業 ○ 有り 応募者 ○ 400 5,000 1,303							·		÷		···•			184
S 企業 ○ 有り 応募者 ○ 1,600 10,000 不明 T 企業 ○ 有り 応募者 ○ 400 5,000 350 V 企業 ○ 有り 応募者 ○ 400 5,000 1,000 X 企業 ○ 有り 応募者 ○ 400 5,000 1,000 X 企業 ○ 有り 原著者 ○ 400 5,000 15,000 X 企業 ○ 有り 原著者 ○ 400 5,000 15,000 AA 企業 ○ 有り 原著者 ○ 400 5,000 47,00 AA 企業 ○ 有り 原著者 ○ 400 5,000 47,70 AB 企業 ○ 有り 原著者 ○ 400 5,000 2,00 AB 企業 ○ 有り 慶季 ○ 400 5,000 2,00									ф					30
T 企業 ○							·\$		ķ		··••			652 不明
U 企業			····				· •		ļ					400
文主業									<u> </u>					175
W 教育機関							·\$		÷					500
X 企業							· • · · · · · · · · · · · · · · · · · ·		ģ					900
Y 企業 ○ 有り 応募者 ○ 400 5,000 45,000 2 Z 企業 ○ 有り 原著者 ○ 200 5,000 340 AB 企業 ○ 有り 応募者 ○ 400 5,000 4,700 AD 企業 ○ 有り 応募者 ○ 400 5,000 14,000 AD 企業 ○ 有り 成募者 ○ 400 5,000 2,000 AE 企業 ○ 有り 服務 ○ 400 5,000 2,000 AF 企業 ○ 有り 服務 ○ 400 5,000 2,000 AF 企業 ○ 有り 服務 ○ 400 5,000 700 AB 企業 ○ 有り 服務 ○ 400 5,000 750 AB 企業 ○ 有り 顧客 ○ 400 5,000 750 AB 企業 ○ 有り 顧客 ○ 400 5,000			·····	0					<u> </u>		···••			185,000
Z 企業 ○ 有り 応募者 ○ 800 5,000 1,500 AA 企業 一有り 原芽名 ○ 800 5,000 340 AC その他 有り 原芽名 ○ 400 5,000 14,000 AD 企業 ○ 有り 原芽者 ○ 400 5,000 14,000 AD 企業 ○ 有り 原芽者 ○ 400 5,000 2402 AE 企業 ○ 有り 原芽者 ○ 400 5,000 200 AF 企業 ○ 有り 原芽者 ○ 400 5,000 200 AH 公共機関 ○ 有り 原芽者 ○ 400 5,000 700 AG 企業 ○ 有り 原芽者 ○ 400 5,000 700 AL 企業 ○ 有り 原芽者 ○ 400 5,000 700 AL 企業 ○ 有り 顧客 ○ 400 5,000 1,100									·					22,500
AB 企業	Z		0				有り		0	0	200	5,000	1,500	750
AC その他 ○ 有り 応募者 ○ ○ 400 5,000 14,000 AD 企業 ○ 有り 応募者 ○ ○ 400 5,000 2,000 AF 企業 ○ 有り 顧客 ○ ○ 800 5,000 700 AG 企業 ○ 有り 顧客 ○ ○ 400 5,000 280 AF 企業 ○ 有り 顧客 ○ 1,200 10,000 6,541 AI 企業 ○ 有り 顧客 ○ 1,200 10,000 7,000 AG 企業 ○ 有り 顧客 ○ ○ 400 5,000 不明 AF 公業 ○ 有り 顧客 ○ ○ 1,000 10,000 7,000 AG 企業 ○ 有り 顧客 ○ ○ 400 5,000 不明 AF 公業 ○ ○ 有り 顧客 ○ ○ 400 5,000 7,000 AG 企業 ○ 有り 顧客 ○ ○ 400 5,000 7,000 AG 公業 ○ 有り 顧客 ○ ○ 400 5,000 7,000 AG 企業 ○ 有り 顧客 ○ ○ 400 5,000 7,000 AG 企業 ○ 有り 顧客 ○ ○ 400 5,000 1,100 AG 企業 ○ 有り 顾募者 ○ ○ 400 5,000 1,200 AG 企業 ○ 有り 顾募者 ○ ○ 400 5,000 1,200 AG 企業 ○ 有り 顾募者 ○ ○ 400 5,000 1,200 AG 企業 ○ 有り 顧客 ○ ○ 8,800 1,000 1,000 不明 AF 公業 ○ ○ 有り 顧客 ○ ○ 8,800 1,000 1,000 不明 AF 公業 ○ ○ 有り 顧客 ○ ○ 8,800 1,000 1,000 7,000 AG 企業 ○ 有り 顧客 ○ ○ 8,800 1,000 1,000 7,000 AG 公業 ○ 有り 顧客 ○ ○ 4,800 5,000 3,04 AG 公業 ○ 有り 顧客 ○ ○ 4,800 5,000 3,04 AG 公業 ○ ○ 有り 顧客 ○ ○ 4,800 5,000 3,04 AG 公共機関 ○ ○ 有り 顧客 ○ ○ 6,000 1,000 3,04 AG 公共機関 ○ ○ 有り 顧客 ○ ○ 6,000 5,000 3,04 AG 公業 ○ ○ 有り 顧客 ○ ○ 6,000 1,000 1,000 2,000 3,000 AG AG 企業 ○ 有り 顾募者 ○ ○ 400 5,000 3,000 3,04 AG 企業 ○ ○ 有り 顧客 ○ ○ 600 5,000 3,04 AG 公共機関 ○ ○ 有り 顧客 ○ ○ 600 5,000 3,04 AG 企業 ○ ○ 有り 顧客 ○ ○ 600 5,000 3,04 AG 企業 ○ ○ 有り 顾募者 ○ ○ 400 5,000 3,000 3,000 AG AG 企業 ○ ○ 有り 顧客 ○ ○ 600 5,000 3,000 3,000 AG	AA	企業	0				有り	顧客	0	0	800	5,000	340	170
AD 企業	AB						有り		0		400	5,000	4,700	2,350
AE 企業 ○ 有り 顧客 ○ 800 5,000 2,000 AF 企業 ○ 有り 顧客 ○ 400 5,000 700 AG 企業 ○ 有り 顧客 ○ 1,200 10,000 6,541 AI 企業 ○ 有り 应募者 ○ 400 5,000 不明 AD 企業 ○ 有り 应募者 ○ 400 5,000 不明 AD 企業 ○ 有り 应募者 ○ 400 5,000 1,100 AM 企業 ○ 有り 应募者 ○ 400 5,000 1,000 AM 企業 ○ 有り 应募者 ○ 400 5,000 1,000 AM 企業 ○ 有り 应募者 ○ 400 5,000 1,000 AM 企業 ○ 有り 应募者 ○ 400 5,000 1,000 AM 企業 ○ 有り 应募者 ○ 400 5,000 7,000 AD 企業 ○ 有り 应募者 ○ 400 5,000 7,000 AD 企業 ○ 有り 应募者 ○ 400 5,000 不明 AD 企業 ○ 有り 顧客 ○ 400 5,000 不明 AD 企業 ○ 有り 顧客 ○ 400 5,000 不明 AD 企業 ○ 有り 顧客 ○ 400 5,000 不明 AD 企業 ○ 有り 顧客 ○ 400 5,000 不明 AD 企業 ○ 有り 顧客 ○ 400 5,000 不明 AD 企業 ○ 有り 顧客 ○ 400 5,000 不明 AD 企業 ○ 有り 顧客 ○ 400 5,000 不明 AD 企業 ○ 有り 顧客 ○ 400 5,000 300 AD AD 企業 ○ 有り 顧客 ○ 4,800 5,000 304 AD 企業 ○ 有り 顧客 ○ 4,800 5,000 304 AD 企業 ○ 有り 应募者 ○ 400 5,000 304 AD 企業 ○ 有り 顾客 ○ 7,200 100,000 AD 1,200 AD AD 企業 ○ 600 5,000 350 AD AD 企業 ○ 600 5,000 3244 AD 企業 ○ 600 5,000 335 AD AD 企業 ○ 600 5,000 335 AD AD 企業 ○ 600 5,000 335 AD AD 企業 ○ 600 5,000 5,000 335 AD AD 企業 ○ 600 5,000 5,000 400 AD ED C 企業 ○ 600 6,000 5,000 400 AD ED C 企業 ○ 600 6,000 5,000 5,000 400 AD ED C 企業 ○ 600 6,000 5,000 5,000 AD AD AD C 企業 ○ 600 6,000 5,000 5,000 5,000 AD AD AD C 企業 ○ 600 6,000 5,000 5,000 AD AD C 企業 ○ 600 6,000 5,000 AD C A	AC													7,000
AF 企業 ○ 有り 顧客 ○ ○ 800 5,000 700 280 AG 企業 ○ 有り 応募者 ○ ○ 400 5,000 700 280 AH 公共機関 ○ 有り 応募者 ○ ○ 400 5,000 不明 AJ 企業 ○ 有り 応募者 ○ ○ 400 5,000 71,100 AK 企業 ○ 有り 顧客 ○ ○ 800 5,000 5,000 AL 企業 ○ 有り 顧客 ○ ○ 800 5,000 1,100 AK 企業 ○ 有り 顧客 ○ ○ 800 5,000 1,100 AK 企業 ○ 有り 顧客 ○ ○ 400 5,000 1,200 AM 企業 ○ 有り 顾客者 ○ ○ 400 5,000 1,200 AM 企業 ○ 有り 顾客者 ○ ○ 400 5,000 1,200 AM 企業 ○ 有り 応募者 ○ ○ 400 5,000 1,200 AM 企業 ○ 有り 応募者 ○ ○ 400 5,000 7,000 1,200 AM 企業 ○ 有り 顾客 ○ ○ 400 5,000 7,000 1,200 AM 企業 ○ 有り 顾客 ○ ○ 400 5,000 7,000 7,000 AD 企業 ○ 有り 顾客 ○ ○ 4,800 100,000 100,000 10,000 AD 企業 ○ ○ 有り 顧客 ○ ○ 4,800 5,000 7,000 AT 教育機関 ○ ○ 有り 顧客 ○ ○ 4,800 5,000 304 AW 企業 ○ ○ 有り 顧客 ○ ○ 4,800 5,000 304 AW 企業 ○ ○ 有り 顧客 ○ ○ 6,000 5,000 304 AW 企業 ○ ○ 有り 顧客 ○ ○ 6,000 5,000 304 AW 企業 ○ ○ 有り 顧客 ○ ○ 6,000 5,000 3,244 AY 企業 ○ ○ 有り 顾客者 ○ ○ 400 5,000 3,244 AY 企業 ○ ○ 有り 顾客者 ○ ○ 400 5,000 3,244 AY 企業 ○ ○ 有り 顾客 ○ ○ 6,000 5,000 3,244 AY 企業 ○ ○ 有り 顾客者 ○ ○ 400 5,000 3,244 AY 企業 ○ ○ 有り 顾客者 ○ ○ 400 5,000 3,244 AY 企業 ○ ○ 有り 顾客 ○ ○ 7,200 100,000 4,000 BB 企業 ○ ○ 有り 顾客者 ○ ○ 400 5,000 3,244 AY 企業 ○ ○ 有り 顾客者 ○ ○ 400 5,000 3,244 AY 企業 ○ ○ 有り 顾客者 ○ ○ 400 5,000 3,244 AY 企業 ○ ○ 有り 顾客者 ○ ○ 400 5,000 3,244 AY 企業 ○ ○ 有り 顾客者 ○ ○ 400 5,000 3,244 AY 企業 ○ ○ 有り 顾客者 ○ ○ 400 5,000 3,244 AY 企業 ○ ○ 有り 顾客者 ○ ○ 7,200 100,000 400 AY 企業 ○ 有り 応募者 ○ ○ 400 5,000 3,244 AY 企業 ○ ○ 有り 顾客者 ○ ○ 7,200 100,000 400 AY 企業 ○ ○ 有り 顾客 ○ ○ 7,200 100,000 AY の ○ 65 BB 企業 ○ ○ 有り 顾客 ○ ○ 7,200 100,000 AY の ○ 65 BH 公共機関 ○ ○ 有り 顾客者 ○ ○ 400 5,000 3,355 BD 公共機関 ○ ○ 有り 顾客 ○ ○ 7,200 100,000 AY の ○ 65 BH 公共機関 ○ ○ 有り 顾客 ○ ○ 7,200 100,000 AY の ○ 65 BH 公共機関 ○ ○ 有り 顾客 ○ ○ 7,200 100,000 AY の ○ 65 BH 公共機関 ○ ○ 有り 顾客 ○ ○ 4,800 50,000 AY の ○ 65 BH 公共機関 ○ ○ 有り 顾客 ○ ○ 4,800 50,000 AY の ○ 65 BH 公共機関 ○ ○ 有り 顾客 ○ ○ 4,800 50,000 AY の ○ 65 BH 公共機関 ○ ○ 有り 顾客 ○ ○ 4,800 50,000 AY の ○ 65 BH 公共機関 ○ ○ 4,800 50,000 AY の ○ 65 BH 公共機関 ○ ○ 4,800 50,000 AY の ○ 65 BH 公共機関 ○ ○ 4,800 50,000 AY の ○ 65 BH 公共機関 ○ ○ 4,800 50,000 AY の ○ 65 BH 公共機関 ○ ○ 4,800 50,000 AY の ○ 65 BH 公共権 ○ ○ 4,800 50,000 AY の ○ 4,800 50,000 AY の ○ 4,800 50,000 AY の ○ 4,800 50,000 AY		<u>:</u>	·						0					121
AG 企業 日夕 有り 原著者 日本 1,200 10,000 6,541 AI 企業 日本 有り 原著者 日本 400 5,000 不明 AJ 企業 日本 有り 原著者 日本 400 5,000 不明 AL 企業 日本 有り 顧客 日本 400 5,000 1,100 AL 企業 日本 有り 顧客 日本 400 5,000 1,600 AM 企業 有り 応募者 日本 400 5,000 1,600 AM 企業 有り 応募者 日本 400 5,000 2,093 AO 企業 有り 応募者 日本 400 5,000 2,093 AO 企業 有り 原著者 日本 400 5,000 2,093 AA 企業 有り 原著者 日本 400 5,000 7,000 AA 企業 有り 顧客 日か 顧客 日か 顧客 日か 師報 1,000 7,000 1,000 不明 AA 企業 有り 顧客 日か 顧客 日か 顧客 日か 顧客 日か 顧客 日か 顧客 日か 顧客						ļ	·\$				···•			1,000
AH 公共機関 ○									ģ					350
AJ 企業							·		÷					140
AJ 企業 ○ 有り 原容 ○ 400 5,000 1,100 AK 企業 ○ 有り 原容 ○ 0 800 5,000 5,000 AL 企業 ○ 有り 原容 ○ 0 1,600 1,000 1,600 AM 企業 ○ 有り 応募者 ○ 0 400 5,000 1,200 AN 企業 ○ 有り 原容 ○ 0 400 5,000 1,200 AN 企業 ○ 有り 原容 ○ 0 400 5,000 7,000 1,000 AP 企業 ○ 10 600 1,000 7,000 7,000 AP 企業 ○ 10 600 1,000 7,000 AP 展密 ○ 0 4,800 5,000 1,700 AP 展密 ○ 0 4,800 5,000 3,04 AP 企業 ○ 10 600 1,000 3,000 1,000 AP R 企業 ○ 10 600 1,000 1,000 AP R 企業 ○ 10 600 1,000 1,000 AP R 企業 ○ 10 600 1,000 1,000 AP R P R P R P R P R P R P R P R P R P			}						÷		···•			6,541 不明
AK 企業							· 🌣		ф					550
AL 企業 (本) 有り 顧客 (本)							· •		<u> </u>		···•			2,500
AM 企業 ○ 有り 応募者 ○ 400 5,000 1,200 AN 企業 ○ 有り 応募者 ○ 400 5,000 2,093 不明 AP 企業 ○ 有り 顧客 ○ 8,800 100,000 不明 AP 企業 ○ 有り 顧客 ○ 1,000 不明 AR 企業 ○ 有り 顧客 ○ 5,000 不明 AR 企業 ○ 有り 顧客 ○ 5,000 不明 AS 企業 ○ 有り 顧客 ○ 4,800 50,000 304 AU 企業 ○ 有り 顧客 ○ 4,800 50,000 304 AU 企業 ○ 有り 顧客 ○ 7,200 100,000 17,000 11 AV 公共機関 ○ 有り 顧客 ○ 600 5,000 398 AX 企業 ○ 有り 顧客 ○ 600 5,000 398 AX 企業 ○ 有り 顧客 ○ 400 5,000 398 AX 企業 ○ 有り 顧客 ○ 400 5,000 398 AX 企業 ○ 有り 顧客 ○ 400 5,000 3244 AY 企業 ○ 有り 顧客 ○ 400 5,000 3244 AY 企業 ○ 有り 顧客 ○ 400 5,000 325 AZ 企業 ○ 有り 顾募者 ○ 400 5,000 325 AZ 企業 ○ 有り 顾募者 ○ 400 5,000 335 BB 企業 ○ 有り 顧客 ○ 600 5,000 335 BB 企業 ○ 7,200 100,000 1,200 BB 企業 ○ 600 5,000 335 BB 企業 ○ 600 5,000 335 BB 企業 ○ 600 5,000 50,000 65 BB 企業 ○ 600 5,000 50,000 65 BB 公共機関 ○ 600 5,000 50,000 65 BH 公共機関 ○ 600 5,000 50,000 154 BI 公共機関 ○ 600 5,000 150 BD 公共機関 ○ 600 5,000 150 BD 公共機関 ○ 600 5,000 150 BD 公共機関 ○ 600 5,000 154 BI 公共機関 ○ 600 5,000 150 BD 公共機関 ○ 600 5,000 154 BI 公共機関 ○ 600 5,000 150 BD 公共機関 ○ 600 5,000 150 BD 公共機関 ○ 600 5,000 154 BI 公共機関 ○ 600 5,000 150 BD 公共機関 ○ 600 5,000 150 BD 公共機関 ○ 600 5,000 154 BI 公共機関 ○ 600 5,000 150 BD 公共 ○ 600 5,000 50 BD 公共 ○ 600									<u> </u>		···••			1,600
AN 企業 ○ 有り 応募者 ○ 400 5,000 2,093 AO 企業 ○ 6り 応募者 ○ 400 5,000 不明 AP 企業 ○ ⑤ 有り 顧客 ○ 8,800 100,000 100,000 1,00 AQ 企業 ○ 有り 顧客 ○ Δ 1,600 10,000 不明 AR 企業 ○ 有り 顧客 ○ 800 5,000 不明 AS 企業 ○ 有り 顧客 ○ 4,800 50,000 304 AU 企業 ○ 600 5,000 350 AW 企業 ○ 7,200 100,000 17,000 1.00 AX 企業 ○ 600 5,000 350 AW 企業 ○ 7,200 100,000 17,000 1.00 AX 企業 ○ 7,200 100,000 235 AX 企業 ○ 7,200 100,000 235 AZ 企業 ○ 7,200 100,000 235 AZ 企業 ○ 7,200 100,000 235 AZ 企業 ○ 7,200 5,000 1,200 BB 企業 ○ 7,200 5,000 1,200 BB 企業 ○ 7,200 100,000 7,000 BB 企業 ○ 7,200 100,000 7							·\$		÷					600
AP 企業 ○ ◎ 有り 顧客 ○ ○ 8,800 100,000 100,000 1,000 AQ 企業 ○ 有り 顧客 ○ △ 1,600 10,000 不明 AR 企業 有り その他 ○ 算出不能 5,000 不明 AS 企業 ○ 有り 顧客 ○ ○ 800 5,000 1,700 AT 教育機関 ○ ○ 有り 顧客 ○ ○ 4,800 50,000 304 AU 企業 ○ 有り 顧客 ○ ○ 7,200 100,000 17,000 17,000 AV 公共機関 ○ 有り 顧客 ○ ○ 600 5,000 350 AV 企業 ○ 有り 顧客 ○ ○ 400 5,000 398 AX 企業 ○ 有り 顧客 ○ ○ 400 5,000 3244 AY 企業 ○ 有り 顧客 ○ ○ △ 6,400 100,000 235 AZ 企業 ○ 有り 応募者 ○ ○ △ 6,400 100,000 235 AZ 企業 ○ 有り 応募者 ○ ○ △ 6,400 100,000 235 AZ 企業 ○ 有り 応募者 ○ ○ △ 6,400 5,000 325 BB 企業 ○ ○ 有り 顧客 ○ ○ 2,400 5,000 335 BD 公共機関 ○ ○ 有り 顧客 ○ ○ 7,200 100,000 不明 BF 公共機関 ○ ○ 有り 顧客 ○ ○ 7,200 100,000 不明 BF 公共機関 ○ ○ 有り 顧客 ○ ○ 7,200 100,000 不明 BF 公共機関 ○ ○ 有り 顧客 ○ ○ 7,200 100,000 不明 BF 公共機関 ○ ○ 有り 顧客 ○ ○ 7,200 100,000 不明 BF 公共機関 ○ ○ 有り 顧客 ○ ○ 7,200 100,000 A83 BD 公共機関 ○ ○ 有り 顧客 ○ ○ 7,200 100,000 A83 BD 公共機関 ○ ○ 有り 顧客 ○ ○ 7,200 100,000 A83 BD 公共機関 ○ ○ 有り 顧客 ○ ○ 7,200 100,000 A83 BD 公共機関 ○ ○ 有り 顧客 ○ ○ 7,200 100,000 A83 BD 公共機関 ○ ○ 有り 顧客 ○ ○ 7,200 100,000 A83 BD 公共機関 ○ ○ 有り 顧客 ○ ○ 7,200 100,000 A83 BD 公共機関 ○ ○ 有り 顧客 ○ ○ 7,200 100,000 A83 BD 公共機関 ○ ○ 有り 顧客 ○ ○ 7,200 100,000 A83 BD 公共機関 ○ ○ 有り 顧客 ○ ○ 7,200 100,000 A83 BD 公共機関 ○ ○ 有り 顧客 ○ ○ 4,800 50,000 3,107 1 BK 企業 ○ 有り 顧客 ○ ○ 4,800 50,000 不明 合計 ○ 418,716 1,51							有り	応募者	0		400	5,000		1,047
AQ 企業	AO	企業	0				有り	応募者	0		400	5,000	不明	不明
AR 企業				0			有り		0	0	8,800	100,000		1,000,000
AS 企業	AQ		0				·\$		0			10,000		不明
AT 教育機関 ○ ○ 有り 顧客 ○ ○ 4,800 50,000 304 AU 企業 ○ ○ 有り 顧客 ○ ○ 7,200 100,000 17,000 17,000 17,000 17,000 17,000 17,000 17,000 17,000 17,000 17,000 17,000 17,000 17,000 17,000 17,000 350 AW 企業 ○ 有り 顧客 ○ ○ 600 5,000 3,98 AX 企業 ○ ○ 有り 顾客 ○ ○ ○ 6,000 3,000 3,244 AY 企業 ○ ○ 有り 顧客 ○ ○ ○ 6,400 100,000 235 AZ 企業 ○ ○ 有り 顾客 ○ ○ ○ 6,400 100,000 235 AZ 企業 ○ ○ 有り 応募者 ○ ○ ○ 0,000 1,200 BA 企業 ○ ○ ○ 有り 応募者 ○ ○ ○ 0,000 50,000 400 BB 企業 ○ ○ ○ 有り 顾客 ○ ○ ○ 0,000 50,000 400 BC 企業 ○ ○ 有り 顾客 ○ ○ ○ 0,000 59 BE その他 ○ ○ ○ 有り 顧客 ○ ○ 7,200 100,000 不明 BF 公共機関 ○ ○ 有り 顧客 ○ ○ 7,200 100,000 65 BH 公共機関 ○ 有り 顧客 ○ ○ 7,200 100,000 65 BH 公共機関 ○ 有り 顧客 ○ ○ 7,200 100,000 65 BH 公共機関 ○ 有り 顧客 ○ ○ 600 5,000 154 BI 公共機関 ○ 有り 顧客 ○ ○ 600 5,000 190 BJ 教育機関 ○ ○ 有り 顧客 ○ ○ 4,800 50,000 3,107 1 BK 企業 ○ 有り 顧客 ○ ○ 4,800 50,000 7,000 155 C計63 日本							·\$		÷		···•			不明
AU 企業							· 🌣		ф		···•			850
AV 公共機関				.i					<					1,520
AW 企業			<u> </u>						ф·····					170,000
AX 企業							·\$				··••			175 199
AY 企業 ○ 有り 顧客 ○ 6,400 100,000 235 AZ 企業 ○ 有り 応募者 ○ 200 5,000 1,200 BA 企業 ○ 有り 応募者 ○ 400 5,000 50,000 400 BC 企業 ○ 有り 応募者 ○ 2,400 50,000 400 BC 企業 ○ 有り 応募者 ○ 400 5,000 335 BD 公共機関 ○ 有り 顧客 ○ 600 5,000 59 BE その他 ○ 有り 顧客 ○ 7,200 100,000 不明 BF 公共機関 ○ 有り 顧客 ○ 7,200 100,000 65 BH 公共機関 ○ 有り 顧客 ○ 7,200 100,000 65 BH 公共機関 ○ 有り 顧客 ○ 600 5,000 154 BI 公共機関 ○ 有り 顧客 ○ 600							· •		ģ		···•			1,622
AZ 企業		÷	·····			0	·\$		<u> </u>	•••••••				2,350
BA 企業						<u> </u>	·\$	•						600
BB 企業									ф		···•			25,000
BC 企業				0			·		<u> </u>		···••			2,000
BD 公共機関	ВС	企業	0				有り	•	÷		400	5,000	335	168
BF 公共機関 ○ 有り 顧客 ◎ ○ 1,200 10,000 483 BG 企業 ○ ○ 有り 顧客 ◎ ○ 7,200 100,000 65 BH 公共機関 ○ 有り 顧客 ◎ ○ 600 5,000 154 BI 公共機関 ○ 有り 顧客 ○ ○ 600 5,000 190 BJ 教育機関 ○ 有り 顧客 ○ ○ 4,800 50,000 3,107 1 BK 企業 ○ 有り 顧客 ○ △ 4,800 50,000 不明 合計63 ○ 合計 418,716 1,51	BD	公共機関			0		有り		0		600	5,000	59	30
BG 企業 ○ 有り 顧客 ○ 7,200 100,000 65 BH 公共機関 ○ 有り 顧客 ○ 600 5,000 154 BI 公共機関 ○ 有り 応募者 ○ 600 5,000 190 BJ 教育機関 ○ 有り 顧客 ○ 4,800 50,000 3,107 1 BK 企業 ○ 有り 顧客 ○ 4,800 50,000 不明 合計 418,716 1,51			0	0		0			0		7,200		不明	不明
BH 公共機関 有り 顧客 ⑥ ⑥ 600 5,000 154 BI 公共機関 ○ 有り 応募者 ⑥ ○ 600 5,000 190 BJ 教育機関 ○ 有り 顧客 ○ 4,800 50,000 3,107 1 BK 企業 ○ 有り 顧客 ○ 4,800 50,000 不明 合計 418,716 1,51							·\$							483
BI 公共機関 ○ 有り 応募者 ○ ○ 600 5,000 190 BJ 教育機関 ○ 有り 顧客 ○ 4,800 50,000 3,107 1 BK 企業 ○ 有り 顧客 ○ △ 4,800 50,000 不明 合計 63 ○ 日本 日									ģ					650
BJ 教育機関 令 有り 顧客 4,800 50,000 3,107 1 BK 企業 有り 顧客 Δ 4,800 50,000 不明 合計 63 合計 418,716 1,51							·\$	•	<u> </u>		···••			77
BK 企業 一 有り 顧客 一 4,800 50,000 不明 合計 63 合計 418,716 1,51							·\$		÷		···•			95
<u> 合計 63 </u>			U	- 0			· •		†					15,535 不明
							: 1月ツ	一般各		<u> </u>	; 4,8UU 			小明 1,514,270
		:00										平均		24,036

5. The Influence of Accidental Private Information Disclosures on Corporate Value (Share Price Observations)

Every day, corporations engage in advertising and investor relations activities to build trust with society and create corporate value. In contrast, accidental disclosure of private information is one type of event that invites both loss of societal trust and decrease in corporate value.

However, while there are many indices of corporate value, it is extremely difficult to understand how much corporate value has fallen in response to private information disclosures and other scandals.

To get some sense of the decrease in corporate value caused by private information disclosures, we have conducted a study of the relation between the public information disclosure incident and the subsequent movement of corporate share prices.

Of course, it goes without saying that actual stock price fluctuations are caused by a variety of factors, making it difficult to link an accidental disclosure of private information as the only proximate cause of share movement.

Still, there is no doubt that corporations experience a loss of societal trust after they have been involved in a disclosure of private information. At present, the sample population is quite small, but by employing a defined methodology and conducting repeated studies to build a more robust data set, we should be able to observe correlative trends between incidents and their effects on corporate share prices in the future.

Here, we will propose a method to calculate the effect of an incident on share prices. By continuing to use the same methodology in the future, we will build a foundation of basic data with which to identify correlative trends. Share prices comprise a major index of interest to corporate management. Our objective is to research the movement of share prices after the occurrence of an incident to understand the effects of an accidental disclosure of private information.

5.1 Methodology Used to Understand Post-Incident Share Price Fluctuations

Earlier, we conducted a study of compensatory damages caused by accidental private information disclosures. In this section, we report the results of our investigations of short- and medium-term share price movement for publicly traded companies (or closely related publicly traded companies) subsequent to the occurrence of an information disclosure incident.

Share price movement can be affected by the stock market at large. Rather than conduct a simple price comparison, we will use the Nikkei average to represent the overall market, investigating changes in the ratio between the share price of the company in question and the value of the Nikkei average at the end of the day after an incident, compared with the ratio between the share price of

the company in question and the value of the Nikkei average for the day prior (end of month prior) to the incident (standard ratio).

<Short-Term>

Standard Ratio = (company share price / Nikkei average) for the day prior to the incident Day n ratio = (company share price / Nikkei average) for day n after the incident

<Medium-Term>

Standard Ratio = (company share price / Nikkei average) for month end prior to incident
Ratio at the end of n months = (company share price / Nikkei average) at the end of n months
after the incident

"Corporate Value" for the company in question is calculated by multiplying the difference between the "standard ratio" and each "day n ratio" by the "Nikkei average at day n" and the number of shares outstanding.

<Short-Term>

day n value = (standard ratio - day n ratio) x Nikkei average at day n x number of shares outstanding

<Medium-Term>

value at n months = (standard ratio - ratio at the end of n months) x Nikkei average at the end of n months x number of shares outstanding

We have defined the amount of effect for the short- and medium-term as follows:

<Short-Term>

Considered to be a period of 10 days. We divide the total values for days 1 through 10 after the incident by 10, considering the resulting value to be the decrease in corporate value for the 10 days subsequent to an incident. This is the short–term "influence on share prices" caused by an incident of accidental private information disclosure.

Short-Term Influence on Share Prices = Total of n Value for Days 1 through 10 / 10

<Medium-Term>

Considered to be a period of 4 months. We divide the total values for months 1 through 4 after the incident by 4, considering the result to be the decrease in corporate value for the 4 months subsequent to an incident. This is the medium-term "influence on share prices" caused by an incident of accidental private information disclosure. (We settled on a 4-month period as the time frame for "short-lived gossip" as per the Japanese proverb.)

Medium-Term Influence on Share Prices = Total of n Value for Months 1 through 4 / 4

5.2 Study of Actual Share Price Fluctuations

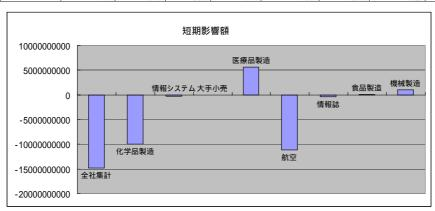
5.2.1 Short-Term Effects

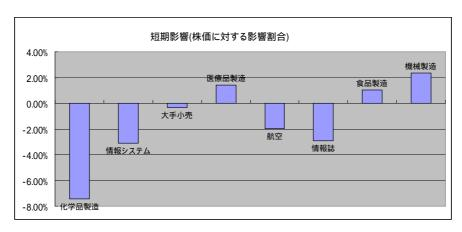
We created the following table based on the methodology introduced in 5.1, above.

The results indicate that while there were lesser and greater effects for the companies studied, the aggregate total for all companies was a significant loss. The aggregate single day loss for only eight of the companies observed amounted to $\frac{15}{15}$ billion. In addition, we observed one single firm that experienced a negative effect of more than $\frac{10}{15}$ billion. (Please refer to the enlarged table at the end of this document.)

Aggregate Short-Term Effect for 8 Companies = ¥15 billion

短期影響	全社集計	化学品製造	情報システム	大手小売	医療品製造	航空	情報誌	食品製造	機械製造
漏洩情報		個人情報漏洩	個人情報漏洩	個人情報漏洩	個人情報漏洩	個人情報漏洩	個人情報漏洩	個人情報漏洩	社内文書
発行株数	2,377,382,066	483,478,398	6,079,200	7,707,095	210,876,260	1,536,082,686	57,606,628	19,018,565	56,533,234
	事故前日との	事故前日との	事故前日との	事故前日との	事故前日との	事故前日との	事故前日との	事故前日との	事故前日との
	総時価額差	総時価額差	総時価額差	総時価額差	総時価額差	総時価額差	総時価額差	総時価額差	総時価額差
当日	-7,557,534,691	-3,570,789,380	-246,013,087	95,336,914	2,534,893,473	-5,303,310,519	-427,285,937	-225,429,799.7	-414,936,354.0
2日目	-15,090,054,733	-9,319,997,183	46,180,655	28,732,213	659,666,292	-4,467,471,450	-494,261,533	-420,015,359.6	-1,122,888,367.4
3⊟目	-22,281,835,550	-10,136,723,378	-68,408,193	58,530,572	88,668,452	-11,849,732,921	-541,013,847	-161,385,332.7	328,229,096.7
4 🛮 🗎	-6,523,862,893	-7,505,764,795	-126,945,939	-22,211,379	6,748,164,930	-6,046,465,328	-716,661,312	72,280,333.8	1,073,740,595.7
5日目	-8,553,216,391	-11,064,522,685	-11,002,820	-50,479,089	9,149,692,309	-8,174,986,014	-221,154,257	313,509,435.1	1,505,726,730.3
6日目	-8,794,742,121	-10,319,830,983	-16,641,328	-81,758,659	10,524,653,709	-11,755,846,673	-107,083,394	-76,225,381.2	3,037,990,588.6
788	-23,303,036,794	-10,731,911,935	-165,149,585	-103,446,264	9,212,738,910	-24,464,027,342	-199,652,563	743,883,773.8	2,404,528,211.1
888	-24,081,184,100	-12,321,170,730	-385,083,359	-125,037,603	5,180,669,468	-18,038,923,259	-117,826,407	566,334,255.4	1,159,853,533.4
9日目	-16,890,393,334	-15,510,004,135	-639,179,791	-131,661,895	9,364,655,312	-11,748,789,182	-331,241,032	321,888,099.7	1,783,939,288.7
10日目	-15,093,907,406	-8,847,818,215	-576,247,359	112,956,849	3,020,045,595	-9,336,303,585	-317,069,761	99,269,327.2	751,259,743.2
10日間累積	-1 48,1 69,768,01 4	-99,328,533,420	-2,188,490,807	-219,038,339	56,483,848,450	-111,185,856,272	-3,473,250,044	1,234,109,351.8	10,507,443,066.2
1 日当り	-14,816,976,801	-9,932,853,342	-218,849,081	-21,903,834	5,648,384,845	-11,118,585,627	-347,325,004	123,410,935	1,050,744,307
一株当り差額	-6.23	-20.54	-36.00	-2.84	26.79	-7.24	-6.03	6.49	18.59
前日株価に対す る差額割合	_	-7.44%	-3.10%	-0.33%	1.41%	-1.98%	-2.93%	1.02%	2.35%





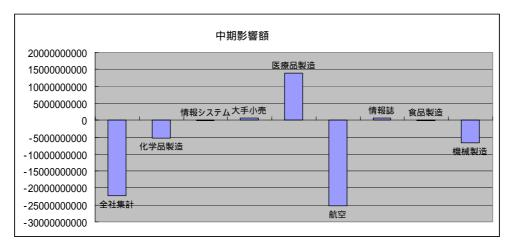
5.2.2 Medium-Term Effects

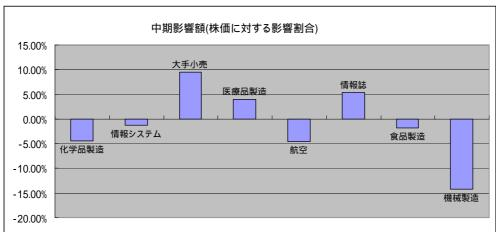
We created the following table using the method introduced in 5.2.1 as applied to short-term effects.

Here, we see a greater effect than with the short-term calculations. Obviously, each company was affected to a greater or lesser degree; however, the total for all companies was an even greater loss than the short-term totals. The aggregate loss after one month for <u>only eight of the companies</u> observed was approximately <u>¥22 billion</u>. And through certainly a possible outlying case, we observed <u>one single firm</u> whose share price was affected by <u>more than ¥25 billion</u>. (Please refer to the enlarged table at the end of this document.)

Aggregate Medium-Term Effect for 8 Companies = ¥22 billion

	中期影響	全社集計	化学品製造	情報システム	大手小売	医療品製造	航空	情報誌	食品製造	機械製造
	漏洩情報	_	個人情報漏洩	個人情報漏洩	個人情報漏洩	個人情報漏洩	個人情報漏洩	個人情報漏洩	個人情報漏洩	社内文書
	発行株数	2,377,382,066	483,478,398	6,079,200	7,707,095	210,876,260	1,536,082,686	57,606,628	19,018,565	56,533,234
		事故前日との 総時価額差	事故前日との 総時価額差	事故前日との 総時価額差	事故前日との 総時価額差	事故前日との 総時価額差	事故前日との 総時価額差	事故前日との 総時価額差	事故前日との 総時価額差	事故前日との 総時価額差
	当月末	2,904,335,092	-2,391,186,437	385,046,116	228,968,428	35,552,585,519	-30,089,363,254	992,471,666	361,720,517	-2,135,907,464
	2ヶ月末	-33,500,748,617	-7,207,661,195	34,112,062	733,372,351	17,875,262,835	-40,587,241,253	383,916,817	-46,604,046	-4,685,906,188
	3ヶ月末	-24,820,987,148	-7,056,963,701	53,223,297	1,000,553,392	568,067,968	-5,931,163,173	1 48,204,325	-163,011,541	-13,439,897,715
	4ヶ月末	-33,659,566,285	-4,798,506,294	-825,642,464	540,858,539	1,623,993,216	-24,069,485,182	1,025,077,127	-1,072,899,642	-6,082,961,587
4	ヶ月間累積	-89,076,966,959	-21,454,317,627	-353,260,990	2,503,752,711	55,619,909,539	-100,677,252,861	2,549,669,936	-920,794,712	-26,344,672,954
	1ヶ月当り	-22,269,241,740	-5,363,579,407	-88,315,247	625,938,178	13,904,977,385	-25,169,313,215	637,417,484	-230,198,678	-6,586,168,238
Œ	株当り差額	-9.4	-11.1	-14.5	81.2	65.9	-16.4	11.1	-12.1	-116.5
	月株価に対す る差額割合	_	-4.40%	-1.29%	9.44%	3.97%	-4.50%	5.40%	-1.86%	-14.26%





5.3 Hypothetical Effect on Share Prices for Companies after Accidental Private Information Disclosure, and its Utilization

While the overall market was down for the year under study, the values calculated to represent the effect on stock prices have been corrected as a ratio of the Nikkei average, showing a notinsignificant effect on corporate value after an accidental private information disclosure incident.

Company management can use the values shown in 5.2 as one tool to perform risk management considering the effect on their firm's share prices after an assumed accidental private information disclosure.

More specifically, we used these figures to create the formulas below, which can be referenced for calculating the effects of an incident:

When using 0% to 9% as the "share price difference (%) compared to prior close" for each company:

Effect = Share Price x (0% to 9%) x Number of shares outstanding

When using ¥6 to ¥9 as the "per-share price difference" for all companies in the aggregate:

Effect = ¥6 to ¥9 x Number of shares outstanding

We believe it is important for company management to assess preventive risk management, using these numbers and formulas to formulate a hypothesis about the potential effect of an accidental private information disclosure on share prices.

Considering the large size of the effects seen here, management would be well advised to proactively view "information security costs" as part of IR expenses for preventing loss of corporate value, rather than as purely information systems costs.

5.4 Standard Calculation Value Topics

For our model, we used the Nikkei average for our standard calculation value. However, each industry has its own unique trends for share price movement, with the Nikkei average and industry averages moving in different directions or amplitudes on a frequent basis.

From a manager's point of view, comparing your firm with others in the same industry is important. Management should consider using "industry averages" as calculation value standards in order to gain a more precise understanding of the effects of incidents on the share prices of their company.

6. Conclusion

During the course of preparing this report, the Working Group has investigated reported incidents of accidental private information disclosure, and has proposed values for calculating hypothetical compensatory damages and the effect of incidents on share prices as one part of overall corporate value, aiming to provide the subject as a starting point for future debate. The results herein must be taken as a trial result for the present, since they come from an extremely limited data set, and include many legal and other factors outside our realm of expertise.

However, having shown these damage-related figures and the process by which they were derived, we believe we have been able to clarify issues to be address by experts in the future. We hope that these issues become a common point of discussion for experts from a variety of fields, promoting a more sophisticated model for "understanding risk levels"—a prerequisite for information systems risk assessment and playing a helpful role in the development of a safe information society.

We referenced the following URLs during the writing of this report. (Alphabetical Order)

BizTech http://biztech.nikkeibp.co.jp/

Ikari24 http://ikari.ikari24.com/
Mainichi Daily News http://www.mainichi.co.jp/
Melma http://www.melma.com/

Net Security https://www.netsecurity.ne.jp/

Next EC http://www.next-ec.com/
RescueNow.Net http://www.rescuenow.net/
ZAKZAK http://www.zakzak.co.jp/
ZDNet JAPAN http://www.zdnet.co.jp/

We thank Mr. Jiro Makino, attorney at law, for meeting with us to discuss issues related to compensatory damages. Mr. Makino's law firm can be found on the Web at:

Makino Law Office http://www.asahi-net.or.jp/~V5J-MKN/

Reference Doo

Attachment A

企業·団体	华	被害			漏洩情報									
No. 区分) 業種名	被害人数 被害者	漏洩内容 漏洩経路	原因(分類)	氏名位	住所 ×	メールアドレス 育	電話番号	生年月日	体別	職業 10//	10/1329-F 7	アンケート他	その他
ı	情報通	~	NZFLZ Em		ļ	Ī	メールアドレス							
無 出 田		10,000	個人情報 Web経由		兄名			連絡先						
	\$ 情報通信	1,388	人情報		(氏名)									(個人情報)
		2,972 顧客	個人情報 Web経由	設定ミス		在所 ×	メールアドレス	電話番号	年齢					星座
		68,471 応募者		パグ・セキュリティホール	(氏名)						(/QI	D/1379-F 7	アンケート内容	(会員情報)
	企業 情報通信	006	I rc	 管理 		×	メールアドレス							
** (5)		22 応募者	個人情報 Web経由			在所 ×		電話番号						
	* サービス	370 顧客	個人情報 Web経由	設定ミス	氏名	×	メールアドレス							
無出	\$ 情報通信	1,462 応募者				×	メールアドレス							
		不明 顧客	K	1 誤操作		*	メールアドレス							
無出		4,300 顧客	個人情報 Web経由	パグ・セキュリティホール	(氏名)									
無出	美 製造業	730 応募者	個人情報 Web経由		(氏名)									(グレゼント応募者データ)
無 世		4,000 応募者				证		電話番号						
		4,000 顧客			氏名	住所		電話番号						
	製造業 製造業	10,000 応募者	個人情報 Web経由											
		368 応募者	個人情報 Web経由					電話番号	誕生日	推別				
	1 金融	80 顧客	個人情報 Web経由	設定ミス				電話番号	生年月日					
		1,303 応募者	個人情報				メールアドレス	電話番号					(アンケート内容)	
雅 出 S		不明 応募者	個人情報		(氏名)						//QI	10/1/379-F		(個人情報)
			個人情報											(現)(現)
無出			個人情報			作所 ×		電話番号				17	アンケート内仰	企業名、御署名、セミナー応募情観
無出	製造業	_	個人情報				メールアドレス							
W 教育		_	個人情報											
無出		37,000 顧客	個人情報 Web経由					電話番号	年點					スリーサイズ
無出	製造業	45,000 応募者	個人情報 Web経由				メールアドレス		年點		難業	~	アンケート内御	
無出		1,500 広募者	個人情報 Web経由		氏名 住		メールアドレス							
		340 顧客				田田								(新卒社員名簿)
AB 企業		4,700 応募者											アンケート内御	
AC その他		14,000 応募者					メールアドレス	電話番号				~	アンケート内(物)	
AD 沿		242 応募者	個人情報 Web経由			斯								
AE 企業		2,000 顧客	個人情報 Web経由	設定ミス		住所		電話番号						
AF 企業	•	700 顧客	個人情報 Web経由					電話番号						
AG D#		280 応募者	個人情報 Web経由				メールアドレス	電話番号						
AH 公共		6,541 顧客	個人情報 Web経由			ÈJT.								(八館者名簿)
	企業建建	不明 応募者	個人情報 Web経由		氏名住	住所	.17	携帯番号						
	美 情報通信	1,100	個人情報 Web経由			ÈJT.	-	電話番号			観業			
 		2000	個人情報 不明	HK	••••	 110	-	北京站口						

Attachment A Bott

企業·団体	مرر	被害			漏洩情報									
No. 区分	業種名	被害人数 被害者	漏洩内容 漏洩経路	路 原因(分類)	氏名	住所	メールアドレス	電話番号	生年月日	性別	職業に	ババスワード	10/パスワード アンケート他	その他
AL 企業	サービス	1,600 顧客	個人情報 Web経由	由一設定ミス	(氏名)									(不明)
WH HH	製造業	1,200 応募者	個人情報 Web経由	由 不正アクセス	吊名	住所	メールアドレス							
WH NA	サービス	2,093 応募者	個人情報 Web経由	由 パグ・セキュリテ・ホール			メールアドレス	電話番号					間合せ内容	
WO W	情報通信	不明 応募者	個人情報 Web経由	由 設定ミス	(氏名)									
WH HH	サービス	100,000 顧客	個人情報 Web経由	由 パグ・セキュリテホール	·名のみ	住所			生年月日					(根写真、 身長、血液型、年収、学配、塩味
AQ D#	サービス	不明顧客	個人情報 Web経由	由設定ミス	(氏名)									
AR AR	製造業	不明その他	非公開資料 Web経由	申 情報持ち出し										社内文書
WHY SA	サービス	1,700 顧客	個人情報 Web経由	由 設定ミス	(氏名)									
AT 教育機関	機関 教育機関	304 顧客	個人情報 Web経由	由 情報持ち出し										卒業生進路情報, 成績
¥U ∩W	情報通信	17,000 顧客	個人情報 Web経由	由 情報持ち出し	吊名	住所	メールアドレス	電話番号	生年月日	世紀	職種 ID	_		血液型、趣味、社内資料
AV ☆#;	機関 行政機関	350 顧客	メールアドレス Email経由	発出 管理ミス			メールアドレス							
AW 分業	サービス	398 応募者	個人情報 Web経由	由 パグ・セキュリテ・ホール	不名	住所	メールアドレス	電話番号			観業			
¥ A A A A	製造業	3,244 応募者	個人情報 Web経由	由 パグ・セキュリティホール		住所	メールアドレス	電話番号	年野	推到	観業			
AY AY	情報通信	235 顧客	個人情報 Email経由	圣由 設定ミス	出名	住所								グローノバルIP
AZ 企業	製油業	1,200 広募者	個人情報 Web経由	田 バグ・セキュリティホール		住所		電話番号						
BA AH	製造業	50,000 応募者	個人情報 Web経由	由 誤操作	品	住所	メールアドレス	電話番号	生年月日				アンケート内容	
	サービン	400 応募者	個人情報 Web経由	由 不明	兄名								(アンケート内容)	小爾
W H H	建築	335 応募者	個人情報 Web経由		兄名	住所	メールアドレス	電話番号						
BD 公共機関	機関 行政機関	59 顧客	x-ルアドレス Email経由	至由 誤操作			メールアドレス							
BE その他	他 不明	不明顧客	個人情報 Web経由	由 バグ・セキュリテ・ホール	(氏名)									クレジットカード番号
BF 公共機関	機関 行政機関	483 顧客	個人情報 Email経由	圣由 内部犯罪	兄名	住所		電話番号	年野	性別				
無 出 と BC	サービス	65 顧客	個人情報 Web経由	由 パグ・セキュリティホール		住所	メールアドレス	連絡先						フリガナ、予約先宿名、人数、金額
BH 公共機関	機関 行政機関	154 顧客	個人情報 Web経由		兄名	住所					無業			
BI 公共	洪機関 行政機関	190 応募者	個人情報 Web経由	由設定ミス	兄名	住所	メールアドレス	電話番号					意見	
BJ 数章;	(育機関 教育機関	3,107 顧客	個人情報 Web経由		兄名	住所	メールアドレス	電話番号		作別				出身高校
出無	情報通信	不明 顧客	個人情報 Web経由	☆ パグ・セキュリテ・ホール							Ω		質問內容	ブリベイドカード番号など
⊅ <u>≘</u> +63		418,716		項目該当件数→55	*55	88	29	88	9	<u></u>	6		-	21
				2011年11日日	90.00	,			400	l	ě	0,0		

Short-Term Effect

短期影響	全社集計	化学品製造	情報システム	大手小売	医療品製造	新記	情報誌	食品製造	機械製造
漏洩情報	_	個人情報漏洩	個人情報漏洩	個人情報漏洩	個人情報漏洩	個人情報漏洩	個人情報漏洩	個人情報漏洩	社内文書
発行株数	2,377,382,066	483,478,398	002'62'09	260'202'2	210,876,260	1,536,082,686	57,606,628	19,018,565	56,533,234
	事故前日との 総時価額差	事故前日との総時価額差	事故前日との 総時価額差	事故前日との総時価額差	事故前日との総等価額差	事故前日との 総時価額差	事故前日との 総時価額差	事故前日との総等価額差	神器
細	-7,557,534,691	-3,570,789,380	-246,013,087	95,336,914	2,534,893,473	-5,303,310,519	-427,285,937	-225,429,799.7	-414,936,354.0
2日目	-15,090,054,733	-9,319,997,183	46,180,655	28,732,213	659,666,292	-4,467,471,450	-494,261,533	-420,015,359.6	-1,122,888,367.4
388	-22,281,835,550	-10,136,723,378	-68,408,193	58,530,572	88,668,452	-11,849,732,921	-541,013,847	-161,385,332.7	328,229,096.7
488	-6,523,862,893	-7,505,764,795	-126,945,939	-22,211,379	6,748,164,930	-6,046,465,328	-716,661,312	72,280,333.8	1,073,740,595.7
588	-8,553,216,391	-11,064,522,685	-11,002,820	-50,479,089	9,149,692,309	-8,174,986,014	-221,154,257	313,509,435.1	1,505,726,730.3
BB9	-8,794,742,121	-10,319,830,983	-16,641,328	-81,758,659	10,524,653,709	-11,755,846,673	-107,083,394	-76,225,381.2	3,037,990,588.6
788	-23,303,036,794	-10,731,911,935	-165,149,585	-103,446,264	9,212,738,910	-24,464,027,342	-199,652,563	743,883,773.8	2,404,528,211.1
8日日	-24,081,184,100	-12,321,170,730	-385,083,359	-125,037,603	5,180,669,468	-18,038,923,259	-117,826,407	566,334,255.4	1,159,853,533.4
888	-16,890,393,334	-15,510,004,135	162,179,791	-131,661,895	9,364,655,312	-11,748,789,182	-331,241,032	321,888,099.7	1,783,939,288.7
1088	-15 093 907 406	-8847818215	-576 247 359	112956849	3 020 045 595	-9 336 303 585	-317.069.761	99 269 327 2	751 259 743 2
10日間累積	-148,169,768,014	-99,328,533,420	-2,188,490,807	<u> </u>	56,483,848,450	-111,185,856,272	-3,473,250,044	1,234,109,351.8	10,
1日当り	-14,816,976,801	-9,932,853,342	-218,849,081	-21,903,834	5,648,384,845	-11,118,585,627	-347,325,004	123,410,935	1,050,744,307
一株当り差額	-6.23	-20.54	00'98-	-2.84	26.79	-7.24	-6.03	6.49	18.59
前日株価に対す る差額割合	I	-7.44%	-3.10%	-0.33%	1.41%	-1.98%	-2.93%	1.02%	2.35%

Medium-Term Effect

中期影響	全社集計	化学品製造	情報システム	大手小売	医療品製造	航空	情報誌	食品製造	機械製造
漏洩情報	ı	個人情報漏洩	個人情報漏洩	個人情報漏洩 個人情報漏洩	個人情報漏洩	個人情報漏洩	個人情報漏洩 個人情報漏洩	個人情報漏洩	社内文書
発行株数	2,377,382,066	483,478,398	6,079,200	7,707,095	210,876,260	1,536,082,686	57,606,628	19,018,565	56,533,234
	事故前日との 総時価額差	事故前日との 総時価額差	事故前日との 総時価額差	事故前日との 総時価額差	事故前日との 総時価額差	事故前日との 総時価額差	事故前日との 総時価額差	事故前日との 総時価額差	事故前日との 総時価額差
当月末	2,904,335,092	-2,391,186,437	385,046,116	228,968,428	228,968,428 35,552,585,519	-30,089,363,254	992,471,666	361,720,517	-2,135,907,464
2ヶ月末	-33,500,748,617	-33,500,748,617 -7,207,661,195	34,112,062	733,372,351	733,372,351 17,875,262,835	-40,587,241,253	383,916,817	-46,604,046	-4,685,906,188
3ヶ月末	-24,820,987,148	-24,820,987,148 -7,056,963,701		53,223,297 1,000,553,392	568,067,968	-5,931,163,173 148,204,325	148,204,325		-163,011,541 -13,439,897,715
4ヶ月末	-33,659,566,285	-33,659,566,285 -4,798,506,294 -825,642,464	-825,642,464	540,858,539	1,623,993,216	540,858,539 1,623,993,216 -24,069,485,182 1,025,077,127 -1,072,899,642 -6,082,961,587	1,025,077,127	-1,072,899,642	-6,082,961,587
4ヶ月間累積	_	-89,076,966,959 -21,454,317,627	-353,260,990	2,503,752,711	55,619,909,539	2,503,752,711 55,619,909,539 -100,677,252,861 2,549,669,936	2,549,669,936	-920,794,712	-920,794,712 -26,344,672,954
1ヶ月当り	-22,269,241,740	-5,363,579,407	-88,315,247	625,938,178	625,938,178 13,904,977,385	-25,169,313,215	637,417,484	-230,198,678	-6,586,168,238
一株当り差額	4.6-	1111	-14.5	81.2	629	-16.4	11.1	-12.1	-116.5
前月株価に対する美額割合	ı	-4 4O%	%6 <i>C</i> 1–	9 44%	8268	-450%	5 40%	-1 86%	-14 26%